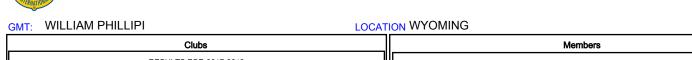


MONTHLY MEMBERSHIP PROGRESS REPORT

District 15

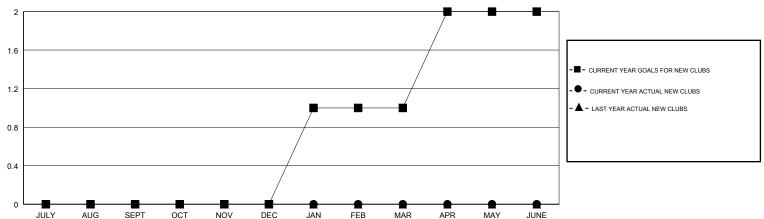
Results as of: 09/30/2017

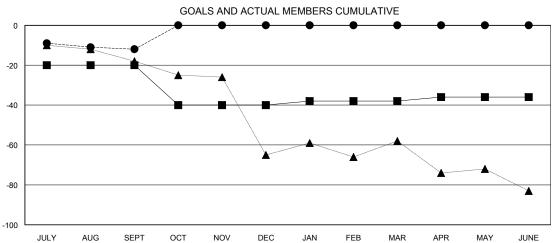
GMT CA



Clubs RESULTS FOR 2017-2018				Members RESULTS FOR 2017-2018			
JULY/AUG/SEPT	0	0	0	JULY/AUG/SEPT	-20	14	26
OCT/NOV/DEC	0	0	0	OCT/NOV/DEC	-20	0	0
JAN/FEB/MAR	1	0	0	JAN/FEB/MAR	2	0	0
APR/MAY/JUNE	1	0	0	APR/MAY/JUNE	2	0	0

GOALS AND ACTUAL NEW CLUBS CUMULATIVE





-■- MEMBER GROWTH NET GOAL	
- ● - MEMBER GROWTH ACTUAL	
- ▲ - LAST YEAR MEMBERSHIP ACTUAL	

DROPPED CLUBS: 0	
DROPPED MEMBERS	
DECEASED	7
CLUB CANCELLED	0
OTHER	19
TOTAL	26

8 CLUBS OF 44 ADDED 1 OR MORE	GENDER DIS	GENDER DISTRIBUTION		
NEW MEMBERS	MALE	896		
	FEMALE	204		
	Women Percenta	ge Fiscal Year G		

CLICK HERE FOR CUMULATIVE

MEMBERSHIP DATA

FAMILY MEMBERS PAYING HALF

DUES

MALE 896 (81.45%)
FEMALE 204 (18.55%)
Women Percentage Fiscal Year Goal: 25%

TOTAL FAMILY UNIT MEMBERS 107

FAMILY MEMBERS PAYING HALF 54